

Choice Series

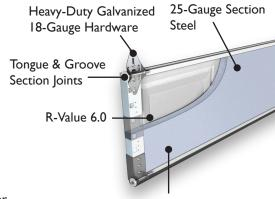
Models 46, 47, 48, 49, 56, 57, 58, 59, 60, 61

The Choice Series provides classic, long-term value due to its 25-gauge steel available in 18", 21", and 24" sections. Offered in 7 colors and 2 wood tones, this series is a smart choice for any home.



*Upgrade Charge Applied to Select Colors





- Finished Painted Coat C. Galvanized Layer
- Primer Coat
 - Steel

I- and 2-Layer Construction (Steel & Steel+Polystyrene Insulation)

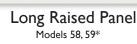
WARRANTY

Choice Series

A Smart Choice For Every Home









*Insulated Vinyl Backing

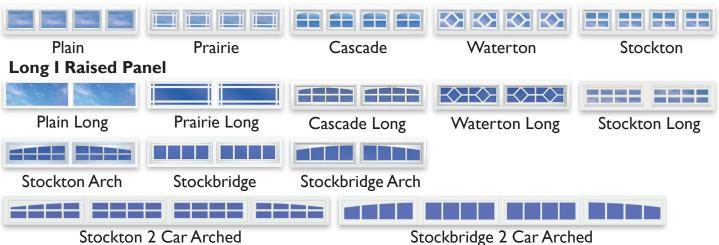
Ribbed Models 60, 61*

Safe-Way warrants the sections of Choice models against rust through due to the paint finish cracking, checking, or peeling (losing adhesion) for 15 years from the date of purchase by the original purchaser. If during the term of the warranty, the sections are determined to be defective, as verified upon inspection by person authorized by Safe-Way, Safe-Way will repair or replace any defective section when installed by qualified personnel in accordance with instructions from Safe-Way.

Estate Window Series

Standard I Raised Panel

Models 46, 47*



Optional Decorative Hardware







Hammered Iron Handle













Distributed By:





As Safe-Way Door constantly strives to improve our product, all specifications listed in this informative brochure are subject to change without notice or obligation. Printed color may vary from actual color. Please check with your local dealer for color swatches.



MANUFACTURING IN WARSAW, INDIANA DISTRIBUTION CENTERS IN MISSOURI AND TENNESSEE



(877) 775-1670

safewaydoor.com