ARISTOCRAT SERIES

STEEL CARRIAGE GARAGE DOORS













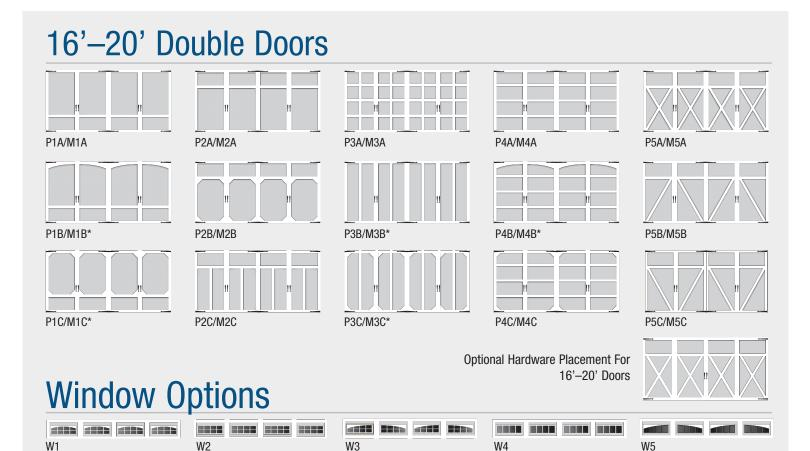






The Presidential models, notated by the letter "P" offer a 3 layer steel construction with a polystyrene core. Designed for a great insulation offering at 10.25R at a reasonable price.

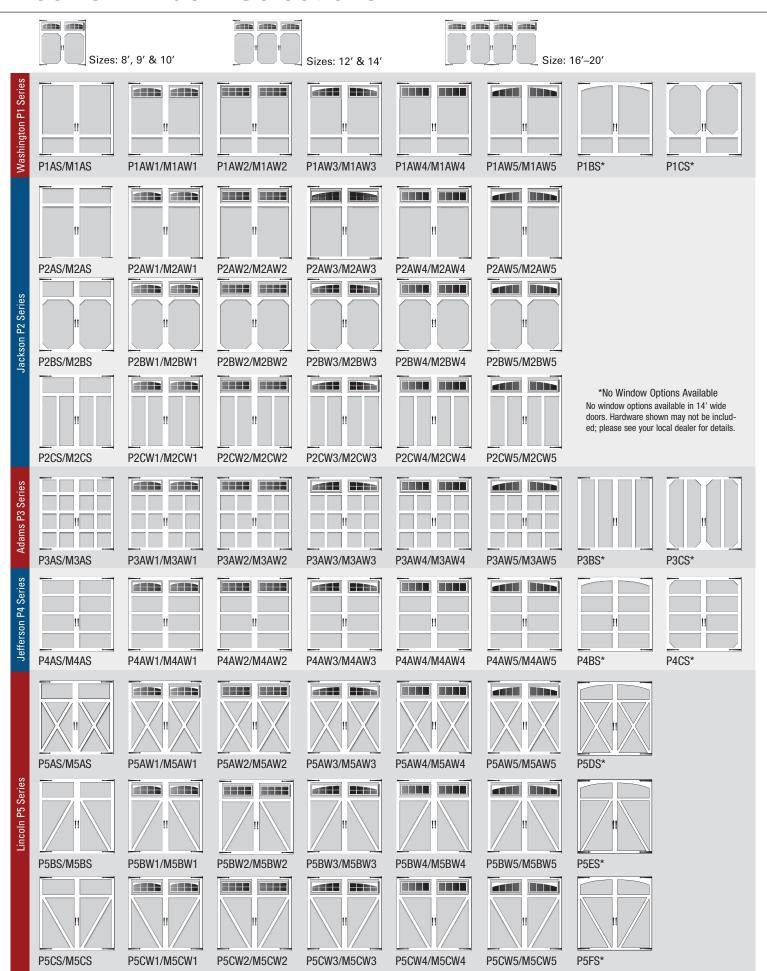
The Monarch models notated by the letter "M" boasts of a 3 layer steel construction with a polyurethane core and a 17.68R insulation factor. Combined with a thermal section break, these superior features provide maximum sound deadening properties and keeps the heat out in the summer and cold in the winter.



*No Window Options Available

Hardware shown may not be included; please see your local dealer for details.

Door & Window Selections



Hardware & Construction

Base Door Colors




be white on all doors unless

otherwise specified.

Overlay Color



Presidential Premium Option



- Presidential Premium provides a completely vinyl covered surface.
- Vertical tongue and groove vinyl boards are applied over the steel surface.
- Design trim boards are applied over the vertical boards in any of the designs described in this brochure.
- Presidential Premium is available in white only.

*Above door is painted gray to highlight the vertical boards. Actual product is only available in white.

Details

- Base door and overlay material are woodgrain textured.
- 18 designs available

Rosewood

· Overlay color is available in white only.

0ak

- Presidential Series doors are available up to 10' in height. Windows are available in most heights; however, doors over 8' may be more aesthetically pleasing without windows. Customized sizes over 10' are available.
 Please consult your dealer for details.
- 5 window designs available.
- The Presidential Series base and overlays can be painted. Safe-Way specifies Sherwin-Williams® VinylSafe™ paint colors only (available in Sherwin-Williams Duration® Exterior Coating or SuperPaint® Exterior Paint). Failure to use this paint will void the product warranty.

Handles







Hammered Iron



Carriage Handle



*Steel Handle

Hinges







Decorative Hardware



Iron Stud with Screw



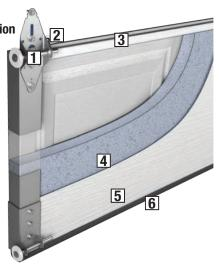
Hammered Iron Stud



*Picture notates the color variations of a white base door and the white vinyl overlay.

Presidential Door Construction

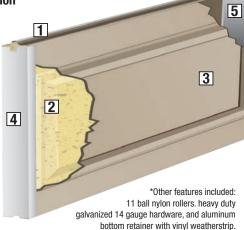
- 11 ball nylon rollers provide quiet operation and long lasting durability.
- Heavy duty galvanized
 14 gauge hardware
- 3. Tongue and groove design provides weathertight section joints
- 2" expanded polystyrene insulation provides an R-Value of 10.25.
- 5. Steel skins inside and out provide maximum durability.
- Aluminum bottom retainer with vinyl weatherstrip.



Monarch Door Construction

*4 steel strap hinges and 2 steel handles. Additional items are optional.

- Tongue and groove enclosed with bulb type polypropylene thermal break anchored within the polyuretahane core.
- 2. 2" polyurethane injected insulation provides an R-value of 17.68
- Steel skins inside and out provide maximum durability.
- 4. 20 gauge pre-painted heavy steel end stiles for added strength.
- Interior 20 gauge backer plate full height of section at all hinge points.



Distributed by:





As Safe-Way Door constantly strives to improve our product, all specifications listed in this informative brochure are subject to change without notice or obligation. Printed color may vary from actual color, please check with your local dealer for color swatches.



3814 East U.S. 30 • Warsaw, IN 46580 574-267-4861 • Fax: 574-267-2871 safewaydoor.com